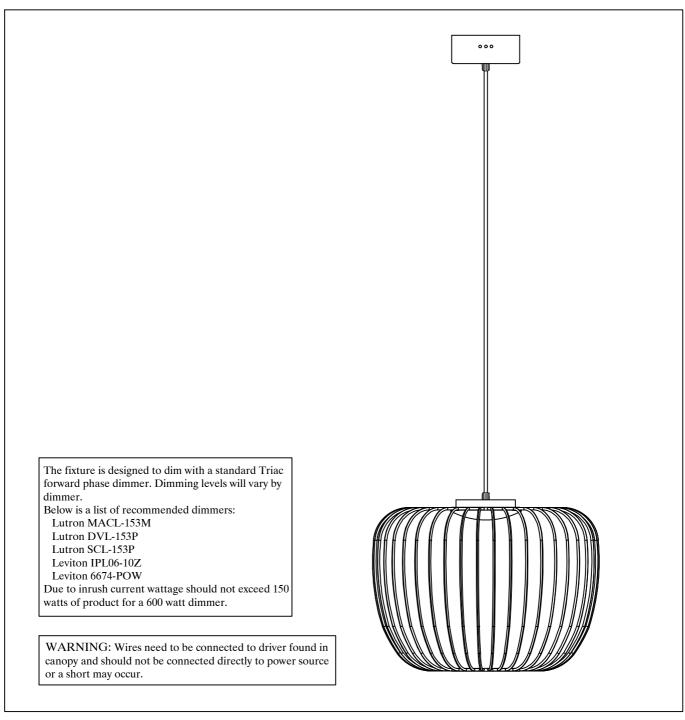


Contemporary Lighting™

PRODUCT NAME: Cage 1LT Pendant

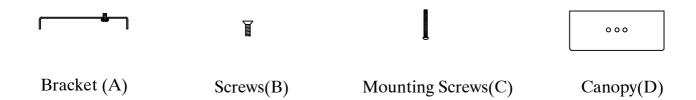
ITEM NUMBER: E20575

Please consult your electrician for hanging fixture and wiring.

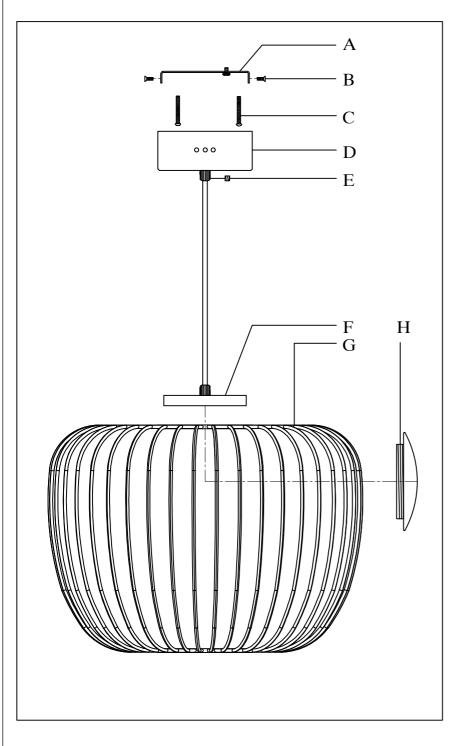


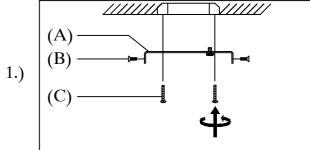
Bulbs (Not included):1*LED*7.2W

IMPORTANT: Turn off the power at the main fuse or circuit breaker box before starting installation

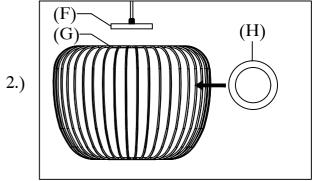


Locate all hardware & components before discarding packaging

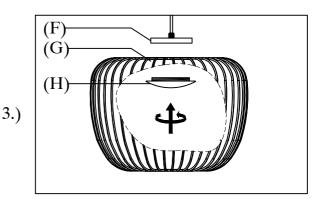




Step1:Remove mounting bracket from fixture and install to electrical box.

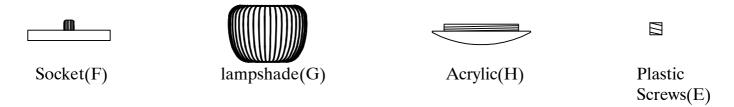


Step2:Place the acrylic from the side of the lampshade.

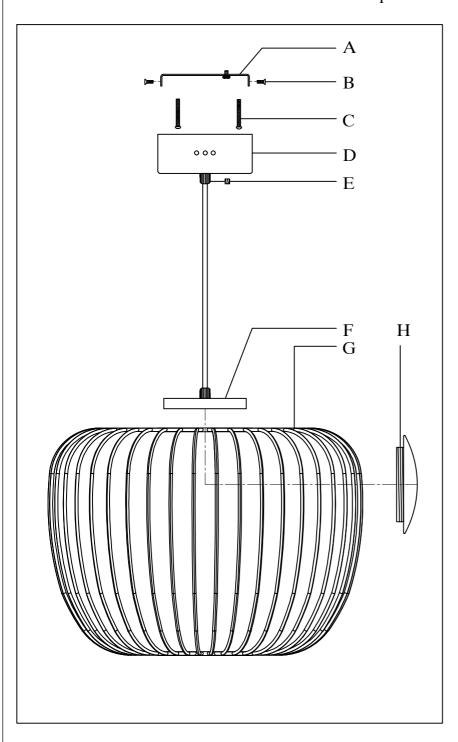


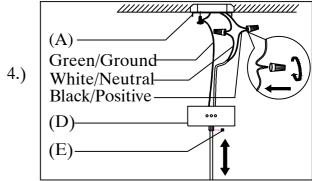
Step3: Install acrylic into socket.

Cleaning & Care: Clean with soft cloth and a mild detergent. Do not use abrasive cleaner.

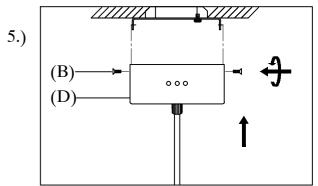


Locate all hardware & components before discarding packaging





Step4: Adjust wire length to desired mounting height, and tighten strain relief screws to secure. Wire fixture to wires in outlet box. Green wire is for Ground.



Step5: Install fixture to bracket and Screws at the ends of the canopy to secure.

Cleaning & Care: Clean with soft cloth and a mild detergent. Do not use abrasive cleaner.