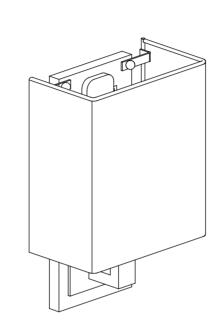


PRODUCT NAME: Edinburgh LED 2-Light Wall Mount

ITEM NUMBER: E21080

Please consult your electrician for hanging fixture and wiring.



The fixture is designed to dim with a standard Triac forward phase dimmer. Dimming levels will vary by dimmer.

Below is a List of Recommended dimmers:

- .Lutron MACL-153M
- .Lutron DVL-153P
- .Lutron SCL-153P
- .Leviton IPL06-10Z
- .Leviton 6674-POW

Due to inrush current wattage should not exceed 150 watts of product for a 600 watt dimmer.

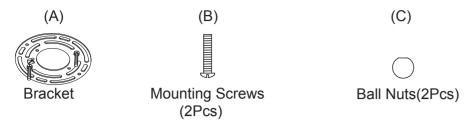
WARNING:Wires need to be connected to driver found in canopy and should not be connected directly to power source or a short may occur.

Bulb (included): 2xLED 6W

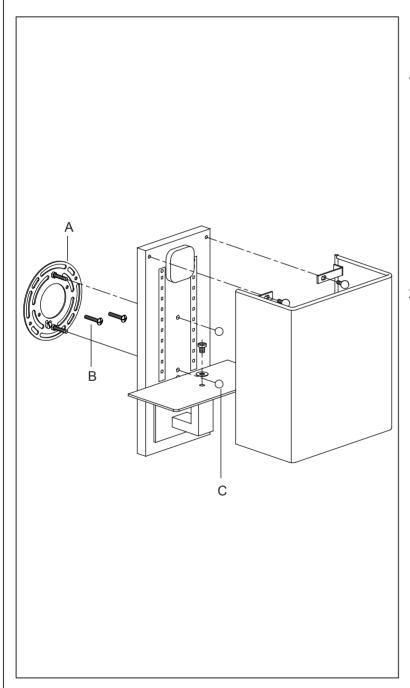
PRODUCTS ARE NOT INTENDED FOR COMMERCIAL USE.

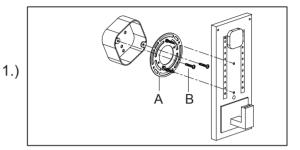
MADE IN CHINA Page 1 of (2)

IMPORTANT: Turn off the power at the main fuse or circuit breaker box before starting installation

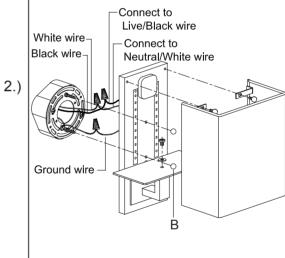


Locate all hardware & components before discarding packaging





Step1:Remove mounting bracket from fixture and install to electrical box.



Step2:Wire fixture to wires in outlet box. Copper wire is for Ground.Attach canopy to mounting bracket and tighten with ball nuts.

Cleaning & Care: Clean with soft cloth and a mild detergent. Do not use abrasive cleaner.