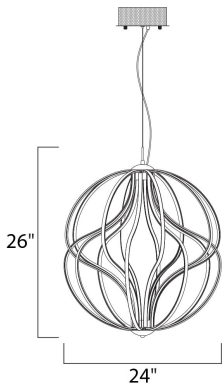




**PRODUCT DESCRIPTION**

A sculpture of durable steel and aluminum channel is gracefully formed with offsetting waves of motion. This collection is fully dimmable for a great combination of form and function.





**MEASUREMENTS**

DIMENSION : 24" L x 24" W x 26" H  
 MAX OAH : 148" OAH  
 CANOPY : 8" W x 2.75" H x 8" L  
 HANGING WEIGHT : 11 lb

**LAMPING**

INPUT VOLTAGE : 120V  
 LUMENS : 7,257 Rated (6,380 Del.)  
 BULB : 1 x 104W LED PCB Integrated , 104W Total  
 BULB INCLUDED : (Integrated)  
 DIMMABLE : ELV  
 CRI : 80+ CRI  
 COLOR\_TEMP : 3000K

**FINISHES OPTION**

-  Black (BK)
-  Polished Chrome (PC)

**MATERIAL**

Aluminum, Steel, Acrylic

**RATINGS**

cETLus  
 Dry Location



**ADDITIONAL**

ADJUSTABLE  
 SLOPE: 90  
 RATED LIFE 35000 Hours  
 OPERATING TEMPERATURE:  
 -20°C (-4°F), 40°C (104°F)

Always consult a qualified electrician before installing any lighting product.



WESTERN DISTRIBUTION CENTER (HEADQUARTER)  
 253 NORTH VINELAND AVE | CITY OF INDUSTRY, CA 91746  
 EASTERN DISTRIBUTION CENTER  
 101 GARDNER PARK | PEACHTREE CITY, GA 30269  
 P. 626.956.4200 | F. 626.956.4225 | maxlighting.com