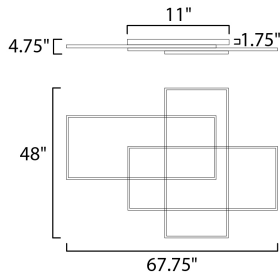


**PRODUCT DESCRIPTION**

Multiple squares are layered in a geometric pattern to form an interesting lighting sculpture. Enclosed behind the white acrylic lens is a high power LED for even and economical illumination.





**MEASUREMENTS**

DIMENSION : 67.75" L x 48" W x 4.75" H  
 CANOPY : 11" W x 1.75" H x 32.75" L  
 HANGING WEIGHT : 14.3 lb

**LAMPING**

INPUT VOLTAGE : 120V  
 LUMENS : 10,290 Rated (7,200 Del.)  
 BULB : 1 x 147W LED PCB Integrated , 147W Total  
 BULB INCLUDED : (Integrated)  
 DIMMABLE : ELV or Triac CL  
 CRI : 80+ CRI  
 COLOR\_TEMP : 3000K

**FINISHES OPTION**

-  Black (BK)
-  Champagne (CHP)

**MATERIAL**

Aluminum, Stainless Steel, Acrylic

**RATINGS**

cETLus  
 Damp Location



**ADDITIONAL**

RATED LIFE 35000 Hours  
 OPERATING TEMPERATURE:  
 -20°C (-4°F), 40°C (104°F)

Always consult a qualified electrician before installing any lighting product.



WESTERN DISTRIBUTION CENTER (HEADQUARTER)  
 253 NORTH VINELAND AVE | CITY OF INDUSTRY, CA 91746  
 EASTERN DISTRIBUTION CENTER  
 101 GARDNER PARK | PEACHTREE CITY, GA 30269  
 P. 626.956.4200 | F. 626.956.4225 | maximlighting.com