



PRODUCT DESCRIPTION

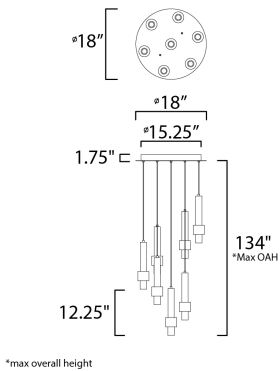
Tubular pendants finished in Satin Nickel or Matte Black in contrasting Satin Brass or Gold bands respectively. Light shines downward from the bottom of the pendant as well as a reveal of light behind the band.

MEASUREMENTS



DIMENSION : 18" L x 18" W x 12.25" H
 MAX OAH : 134" OAH
 CANOPY : 18" W x 1.75" H x 18" L
 HANGING WEIGHT : 13.86 lb

LAMPING

INPUT VOLTAGE : 120V
 LUMENS : 3,360 Rated (820 Del.)
 BULB : 7 x 6W LED DC Integrated , 42W Total
 BULB INCLUDED : (Integrated)
 DIMMABLE : Y
 CRI : 90 CRI
 COLOR_TEMP : 3000K



FINISHES OPTION

-  Black / Gold (BKGLD)
-  Satin Nickel / Satin Brass (SNSBR)

MATERIAL

Steel, Aluminum, Acrylic

RATINGS

cETLus
 Dry Location



ADDITIONAL

RATED LIFE 50000 Hours
 OPERATING TEMPERATURE:
 -20°C (-4°F), 40°C (104°F)

Always consult a qualified electrician before installing any lighting product.



WESTERN DISTRIBUTION CENTER (HEADQUARTER)
 253 NORTH VINELAND AVE | CITY OF INDUSTRY, CA 91746
 EASTERN DISTRIBUTION CENTER
 101 GARDNER PARK | PEACHTREE CITY, GA 30269
 P. 626.956.4200 | F. 626.956.4225 | maxlighting.com