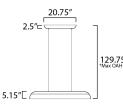
Job Type:



PRODUCT DESCRIPTION

Balancing work and play, the Wimbeldon collection is a fun collection of lighting fixtures that utilizes dual-layered sound dampening felt shades that enhance the acoustics of a space. The deep ridged pattern gracefully intersects elevating the simple forms. Choose from linear or half dome configurations in various colors: Dark Grey and Light Cream felts offer more neutral tones while the Olive exterior with Black felt interior presents a more colorful option. Housed within the shades are high powered LED modules that provide ample functional down lighting.

: 3000K





MAX OAH

CANOPY

LAMPING

LUMENS

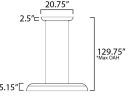
DIMMABLE


COLOR_TEMP

BULB

CRI

Lighting™





DIMENSION

: 39.75" L x 39.75" W x 5" H : 129.75" OAH : 5" W x 2.5" H x 20.75" L HANGING WEIGHT : 4.2 lb INPUT VOLTAGE : 120V : 1,550 Rated (1,000 Del.) : 1 x 25W LED DC Integrated , 25W Total BULB INCLUDED : (Integrated) : : 90 CRI





MATERIAL

PET Felt

RATINGS

cETLus **DRY** Location



ADDITIONAL **RATED LIFE 25000 Hours OPERATING TEMPERATURE:** -20°C (-4°F), 40°C (104°F)

Always consult a qualified electrician before installing any lighting product.



WESTERN DISTRIBUTION CENTER (HEADQUARTER) 253 NORTH VINELAND AVE I CITY OF INDUSTRY, CA 91746

EASTERN DISTRIBUTION CENTER 101 GARDNER PARK | PEACHTREE CITY, GA 30269

P. 626.956.4200 | F. 626.956.4225 | maximlighting.com